


# Upper Great Lakes Loggers Survey

Bob Smail
Forest Ecology and Economics
Forestry Division
Sustainable Forestry Conference
April 19, 2023 - Florence, WI

Demographics

Harvest Practices



- States coordinated design to include a large percentage of identical questions.
- 1100 surveys sent out to loggers and haulers in Minnesota and Wisconsin.
- Wisconsin
  - Assisted by GLTPA
  - 800 surveys sent out through UW Survey Center
  - 43.7% response rate
- Minnesota
  - 300 surveys mailed by University of Minnesota
  - 50% response rate
- Michigan
  - Problems during administration of survey led to unusable response rate


#### **Minnesota 2022 Logging Business**

**Owner Sur** 





#### Wisconsin 2022 Logger Survey












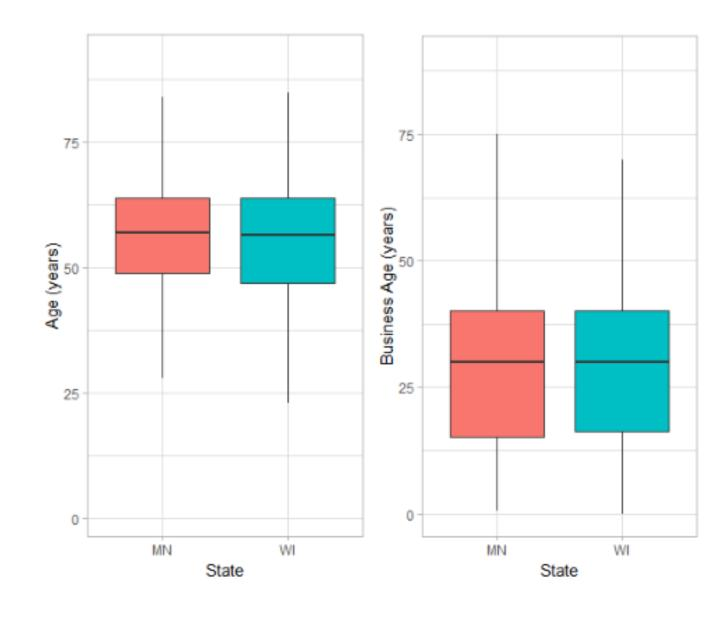
Demographics

Harvest Practices



## Demographics

- Primary owner age was very similar
  - WI = 55 years
  - MN = 56 years
- Second owner age was younger in MN
  - WI = 52 years
  - MN = 46 years
- Mean years in business was very similar
  - WI = 34 years
  - MN = 35 years
- Similar business ages
  - WI = 29 years
  - MN = 31 years



Demographics

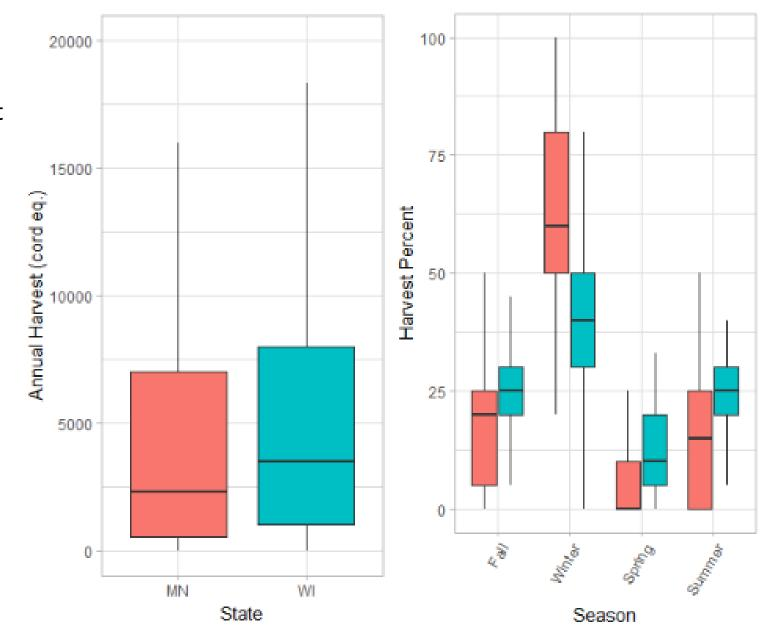
Harvest Practices



#### **Harvest Practices**

- WI companies had a larger annual harvest
  - WI 4050 Cord-equivalents
  - MN 3000 Cord-equivalents.
- MN Harvests significantly more in the winter compared to WI.
- More wood cut on private ownership.

State	PF	CF	SF	NF
WI	58%	15%	5%	3%
MN	39%	25%	28%	4%



#### **Harvest Practices**

• MN companies prefer grapple skidders (71% of volume) while WI prefers forwarders (89%).

WI contracts more hauling (82%) than MN (54%).


More volume harvested with CTL harvesters in WI.

State	Chainsaw	CTL	DtT FB	RtT FB
WI	17%	60%	6%	17%
MN	2%	28%	31%	39%

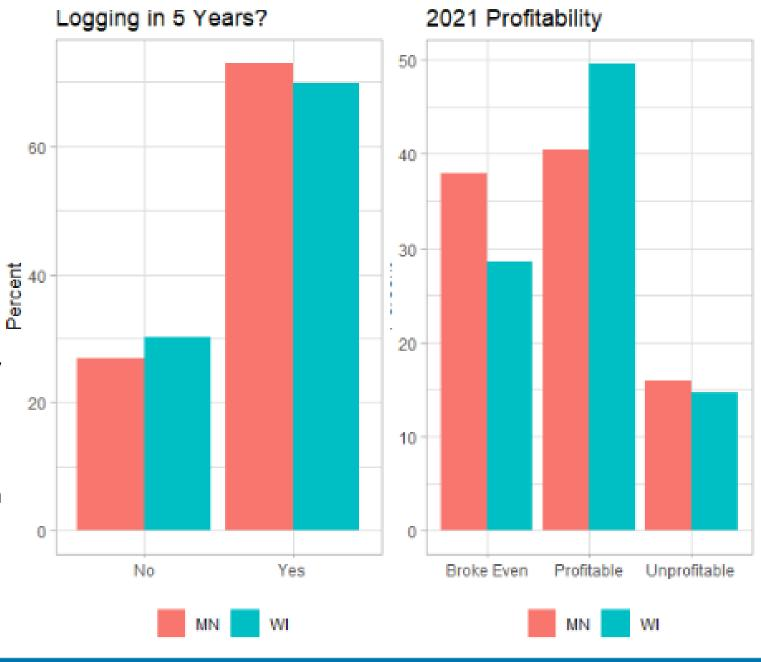


Demographics

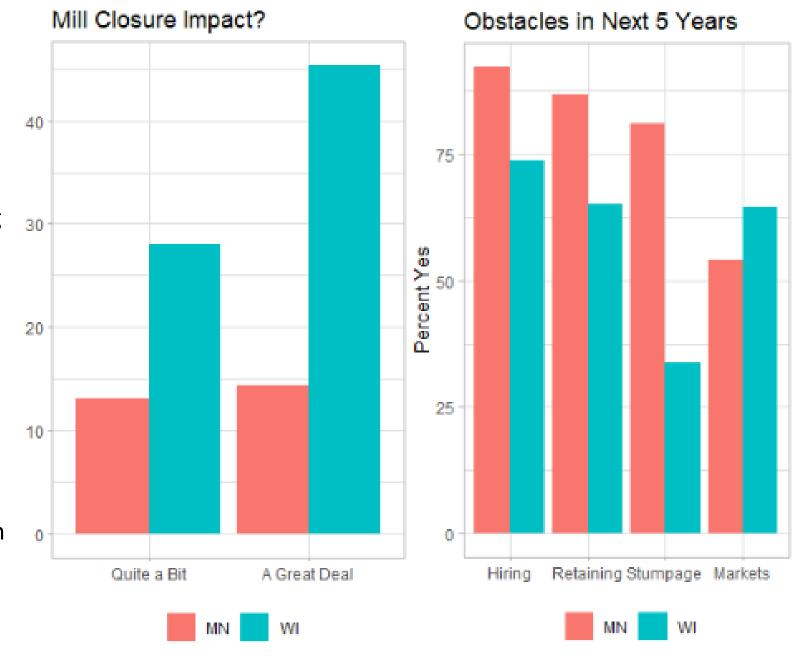
Harvest Practices




- Majority in both states expect to be logging in 5 years.
- Majority were profitable or broke even in 2021. Moreso in WI.
- Access to loans was not a challenge.
- COVID had a bigger impact on profitability in Wisconsin.
- A majority of companies in WI (52%) and MN (53%) applied for Paycheck Protection Program.



- Mill closures in Duluth, Park Falls, and Rapids had a large impact on Wisconsin companies.
- Biggest obstacle in both states is hiring and retaining a quality workforce.
- Stumpage is an obstacle in MN but not in WI.
- Markets are a bigger obstacle in WI.
- Significant uncertainty regarding carbon, but most think forestry can reduce CO<sub>2</sub>
- Significant skepticism regarding carbon market impact on the industry.





### **Conclusions**

- Demographics are very similar between WI and MN with little change since 2017
  - Ownership not necessarily aging.
- WI loggers harvest more annually and across more seasons than MN companies.
- WI Harvests more on private land.
- Significant differences in equipment preferences.
- Most companies broke even or were profitable in 2021 although mill closures had bigger impact in WI.
- Hiring and retaining quality workforces is biggest obstacle to growth in both states..

## Questions?



robert.smail@wisconsin.gov